

Gateways: International Journal of Community Research and Engagement

Vol. 12, No. 2 December 2019



© 2019 by the author(s). This is an Open Access article distributed under the terms of the Creative Commons Attribution 4.0 International (CC BY 4.0) License (https:// creativecommons.org/licenses/ by/4.0/), allowing third parties to copy and redistribute the material in any medium or format and to remix, transform, and build upon the material for any purpose, even commercially, provided the original work is properly cited and states its license.

Citation: Vargiu, A., Cocco, M., Ghibellini, V. 2019. Ensuring durability of communityuniversity engagement in a challenging context: Empirical evidence on Science Shops. *Gateways: International Journal of Community Research and Engagement*, Article ID 6726. http:dx.doi. org/10.5130/ijcre.v12i2.6726

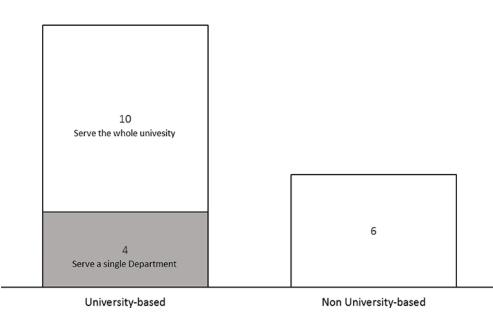
ISSN 1836-3393 | Published by UTS ePRESS | http://ijcre. epress.lib.uts.edu.au

RESEARCH ARTICLE

Ensuring durability of community-university engagement in a challenging context: Empirical evidence on Science Shops

Supplementary file

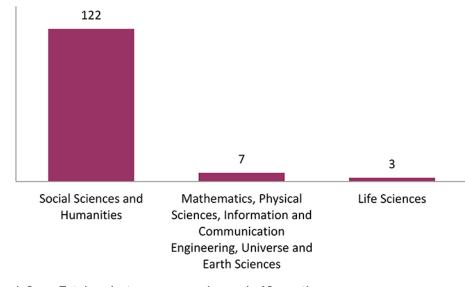
Questionnaire survey of Science Shops





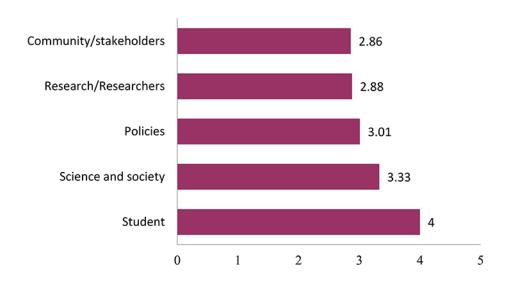
DECLARATION OF CONFLICTING INTEREST The author(s) declared no potential conflicts of interest with respect to the research, authorship, and/or publication of this article. **FUNDING** The author(s) received no financial support for the research, authorship, and/or publication of this article.





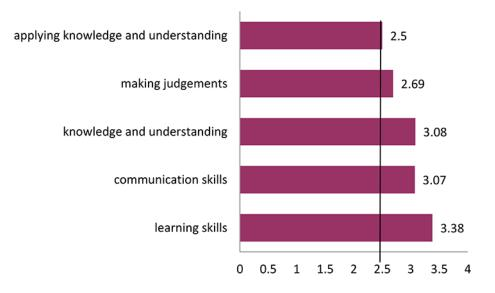
Graph 2 Total projects per research area in 12 months

The small number of projects in hard sciences does not allow for identification of statistically significant differences among sectors. Nor does it allow for statistically robust inferences about the underlying reasons of the wide gap between hard sciences on one side and social sciences and humanities on the other.

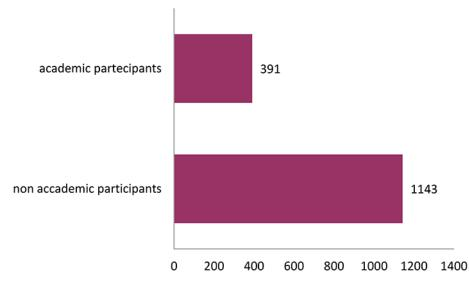


Graph 3 Most affected stakeholders by Science Shop projects according to respondents



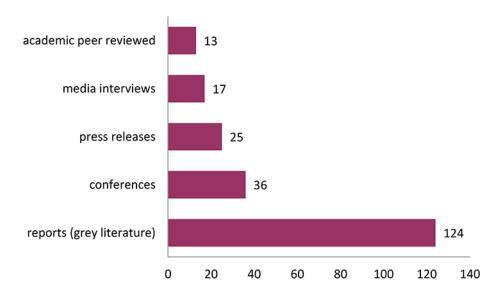




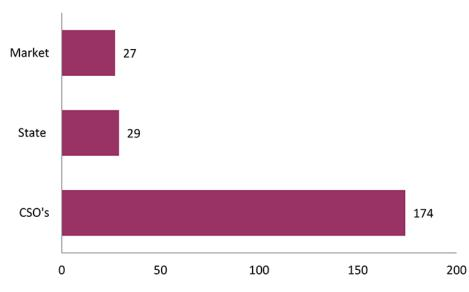


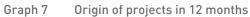
Graph 5 Total academic and non-academic participants in public meetings in 12 months



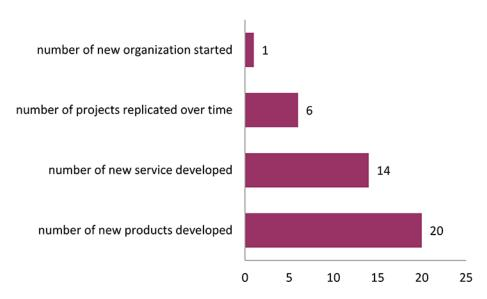




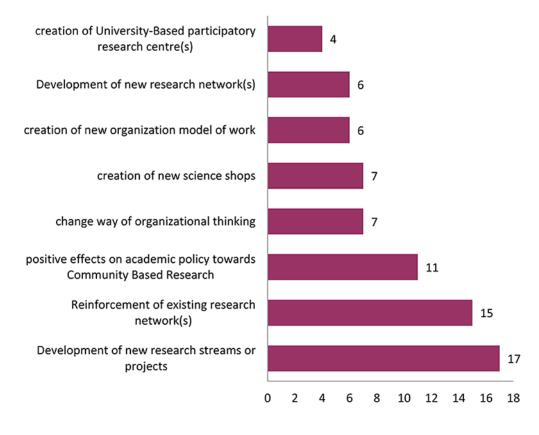














Data shown in Graph 9 was generated through a questionnaire item which asked respondents to answer 'Yes', 'No', 'Don't know' to the following sentence: 'Please, consider the life of your science shop and say whether your knowledge activities have led to significant changes as to: [list of options as in Graph 9]'.

Gateways: International Journal of Community Research and Engagement, Vol. 12, No. 2, December 2019